

INSTALLATION INSTRUCTIONS #INST039:

REALTRUCK BACKRACK KIT #30119, 30119TB, 30119TB31 2007-2016 Chev/GMC Silverado, Sierra

READ THIS NOW!

Your truck should look like the one shown. If you think you are missing any parts, think that this part number is not for your truck or have any installation question, call our customer service department at toll free:

888-588-6101or locally 800-265-8137.
Other ways to reach RealTruck Backrack:
email: info@backrack.ca
Support@backrack.com



The RealTruck Backrack is secured to your truck with a pair of "Stake Pocket Bolts" specifically designed for your make and model of truck. These bolts mount into each of the two front stake pockets. The RealTruck Backrack assembly sits on the bed rails of your truck and is secured to these Stake Pocket Bolts. If your truck has a BEDLINER we suggest you remove it to install the Stake Pocket Bolts

PARTS LIST FOR KIT #30119

PART	DESCRIPTION	QTY	
RMB519D	Rear Mount Bracket Driver Side	1	
RMB519P	Rear Mount Bracket Passenger Side	1	
RP519D	519 Rail Plate Driver Side	1	
RP519P	519 Rail Plate Passinger Side	1	
HARDWARE BAG519			
SBY519S	519 Stake Pocket Bolt	2	
FYZ028	Female Bolt Plate	2	
FYZ001	3/8"-16 Hex Nut	2	
FYZ002	3/8" Lock Washer	2	
FYZ003	3/8" Flat Washer	2	
FYZ008	1/2"-20 Nylon Hex Lock Nut	2	
FYZ011	1/2" Flat Washer	2	
FYZ016	5/8"-11 Hex Nut	2	
FYZ017	5/8" Lock Washer	2	
FYZ018	5/8" Flat Washer	2	
INST039	Instructions	1	
SF002	2" x 6" Foam Pad	2	
FYZ014	1/2"-20 x 3.25 Carrige Bolt Grade 8	2	

PARTS LIST FOR KIT #30119TB, 30119TB31

PART	DESCRIPTION	QTY	
TB503D	Toolbox Bracket Driver	1	
TB503P	Toolbox Bracket Passenger	1	
OR			
TB901D	31" Toolbox Bracket Driver	1	
TB901P	31" Toolbox Bracket Passenger	1	
HARDWARE BAG519			
SBY519S	519 Stake Pocket Bolt	2	
FYZ028	Female Bolt Plate	2	
FYZ001	3/8"-16 Hex Nut	2	
FYZ002	3/8" Lock Washer	2	
FYZ003	3/8" Flat Washer	2	
FYZ008	1/2"-20 Nylon Hex Lock Nut	2	
FYZ011	1/2" Flat Washer	2	
FYZ016	5/8"-11 Hex Nut	2	
FYZ017	5/8" Lock Washer	2	
FYZ018	5/8" Flat Washer	2	
INST039	Instructions	1	
SF002	2" x 6" Foam Pad	2	
FYZ014	1/2"-20 x 3.25 Carrige Bolt Grade 8	2	

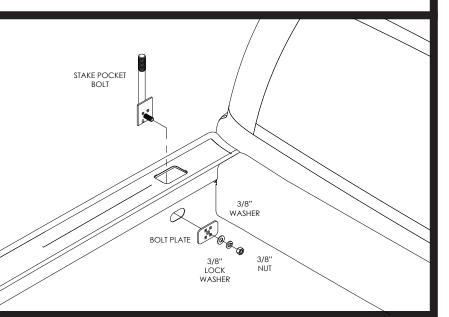
FOR MORE INFORMATION SCAN HERE!



REALTRUCK BACKRACK

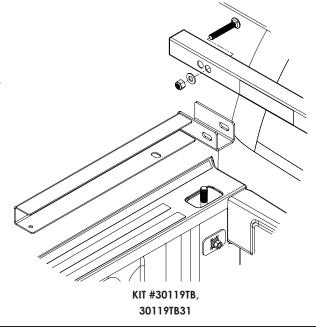
Insert stake pocket bolt, fasten as shown with supplied bolt plate, washers and nuts.

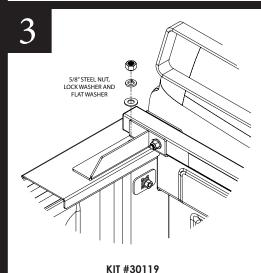
Make sure the stake pocket bolt tabs are correctly seated in slot on truck bed. Hand tighten until final step.



Fasten the RealTruck
Backrack to the Rail
mount bracket, or
Toolbox bracket. Finger
tighten at this stage.

IMPORTANT
Install the carriage bolt
as shown in the diagram with the round
head closest to the
cab. Failure to do so
could result in
damage to the cab or
rear window.





KIT #30119

Fasten the RealTruck Backrack Assembly to the Stake pocket bolt as shown.

Center the RealTruck
Backrack assembly on the
truck and final torque all bolts
starting with the nuts on the
inside of the truck bed, then
the rail mount or toolbox
bracket and finally the main
RealTruck Backrack carriage
bolt.

