

INSTALLATION INSTRUCTIONS #INST237:

REALTRUCK BACKRACK KIT #30201LP 2004-2014 Ford F-150

READ THIS NOW!

Your truck should look like the one shown. If you think you are missing any parts, think that this part number is not for your truck or have any installation question, call our customer service department at toll free:

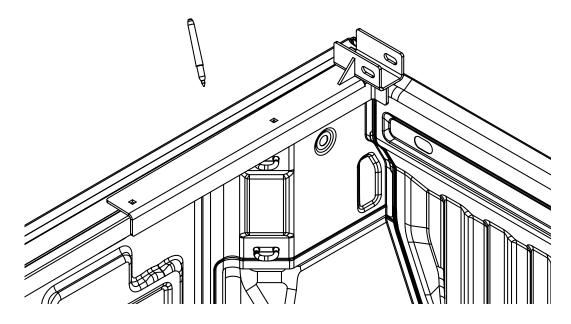
888-588-6101or locally 800-265-8137.

Other ways to reach RealTruck Backrack: email: info@backrack.ca Support@backrack.com



The RealTruck Backrack LP Kit is secured to your truck with carriage bolts that require drilling of the truck rails. The RealTruck Backrack assembly sits on the bed rails of your truck and is secured with these bolts. If your truck has a BEDLINER we suggest you remove it to drill and install the bolts

Place Low Profile Bracket into postion on the truck as shown. Ensure that the bracket is firmly against the side and front of the bed as shown. Mark the mount holes on the bed of your truck.



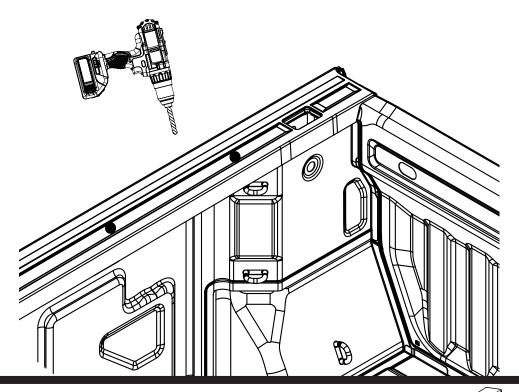
FOR MORE INFORMATION SCAN HERE!

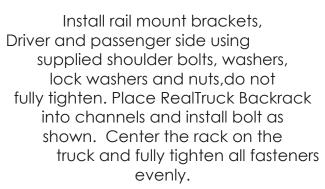




USE EXTREME CAUTION WHEN DRILLING

Improper drilling can cause damage to your truck bed and/or cab. Drill the holes by frist drilling a pilot hole (1/8") and then drilling to 7/16"





NOTE

Install 1/2" carriage bolt in the direction as shown, failure to do so could damage the truck.